

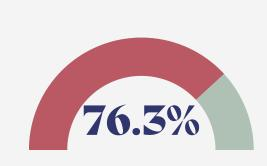


# UHS Workforce Profile as at 31st March 2022

UHS is one of the largest employers in Southampton, with 12,972 staff working across a diverse range of healthcare fields as well as non-clinical career pathways. Our profile is as follows:



The UHS workforce comprises of 22.7% of people from Black, Asian Minority Ethnic backgrounds, which is in line with the local population. The largest ethnic minority groups outside of White other are, Indian (4.9%), Filipino (4.8%), Other Asian backgrounds (3.2%) and Black/Black British - African (3.03%).

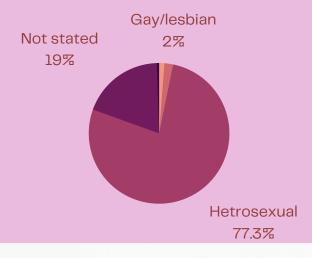


### **GENDER**

UHS has a predominantly female workforce (9716 employees). Females are however underrepresented at the most senior levels in the organisation

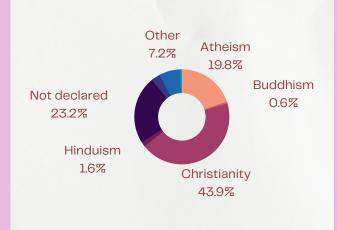
## SEXUAL ORIENTATION

3.23% (419 employees) of the UHS workforce have declared their sexual orientation as lesbian, gay or bisexual. 18.79% (2,438 staff) have not stated their sexual orientation.



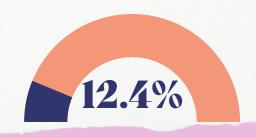
## FAITH AND RELIGION

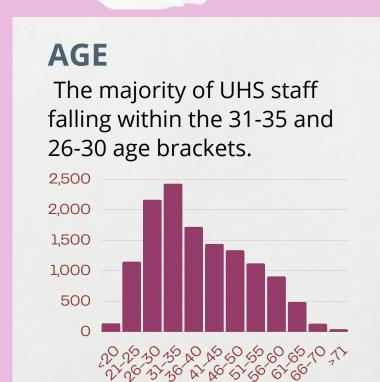
Christianity is the predominant religion amongst UHS staff.



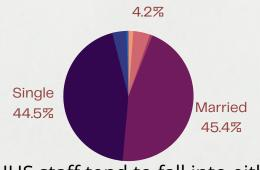
#### DISABILITY

UHS has increased it disability declarations by 9.3% since March 2019.





# MARRIAGE & CIVIL PARTNERSHIP Divorced



UHS staff tend to fall into either married or single categories. 1.21% are in civil partnerships, 4.17% divorced and 0.52% widowed.